# Maryland Leads the Nation in AP Performance\*



10% Marvland 29.6 New York 28.0 Massachusetts 27.9 Florida 27.3 27.2 Virginia Connecticut 26.9 63 Maine 24.8 California 24.7 Colorado 24.2 "Because of the better Vermont 22.8 22.2 choices we've made Utah Georgia 21.7 together to invest in our 21.2 New Jersev Wisconsin 20.6 children's future, we've Washington 20.0 built the number one Illinois 19.9 Minnesota 197 public schools in the UNITED STATES 19.5 nation. Thanks to our 19.3 North Carolina 18.3 hardworking students, New Hampshire 18.1 Texas our dedicated educators South Carolina 18.0 Michigan 17 0 and our outstanding Nevada 16.7 parents, Maryland's high Delaware 16.4 Oregon 16.2 school students have Indiana 15.6 achieved the nation's best Kentucky 15.6 Alaska 14 9 performance on AP exams Arkansas 14 8 for seven years in a row -Pennsvlvania 14 8 Ohio 13.8 outperforming their peers Rhode Island 13.5 and gaining the skills they Montana 13.1 South Dakota 12.9 need to learn, earn, and Idaho 12.3 grow in the future." New Mexico 12.3 11.5 Tennessee 114 Hawaii Oklahoma 11.2 - Governor Alabama 11 1 Martin O'Malley 11 1 Kansas Wvomina 10.5 10.2 lowa Arizona 10.0 District of Columbia 99 West Virginia 98 Missouri 96 Nebraska 89 North Dakota 86 Louisiana 6.3 \* Source: The 9th Annual AP® Report to the Nation Mississippi 46 Lillian M. Lowery, Ed.D. Charlene M. Dukes, Ed.D. Martin O'Malley EDUCATION

State Superintendent of Schools

200 West Baltimore Street • Baltimore, MD 21201









22

Governor

or a seventh year in a row, Maryland ranked first nationwide in the percentage of public school students scoring 3 or higher on at least one AP exam. A score of 3 or higher on the 5-point scale is considered mastery of college-level work. The College Board said this was the seventh consecutive year that Maryland has led the nation in AP success. Last year, College Board data determined that Maryland led the nation for the fourth consecutive year, but a review of revised state enrollment data from the past decade caused the organization to recalculate its findings.

Additionally, Maryland has dramatically increased AP participation among minority students. Both participation and achievement on AP exams has been increasing for Hispanic students in Maryland, and 8.3 percent of Hispanic graduates earned a score of 3 or higher. While no state has overcome the gap for African American students, 11.4 percent of Maryland test-takers scoring a 3 or higher were African American. That's the nation's 4th largest percentage among states!

It is our goal to ensure that our high schools offer the most challenging curricula available to all of our students, and these results prove our work is making a difference. We must ensure that all children have these opportunities, as well as the tools, to be successful in the future.

Lielian M. Lewery Lillian M. Lowery, Ed.D. State Superintendent of Schools

telephone: 410-767-0100 • www.MarylandPublicSchools.org

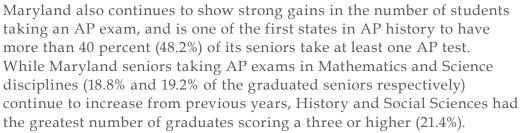
President, Maryland State Board of Education

## For the **Seventh** consecutive year, Maryland Ranks #1 in Advanced Placement (AP) Exam Performance

GG

"On behalf of the College Board, I want to thank the state's leadership for its vision, determination, and courage. One of the greatest challenges for educators over the next few years will be to ensure excellence and equity at the heights of academic achievement, and Maryland is well ahead of the game."

> - David Coleman **College Board President**

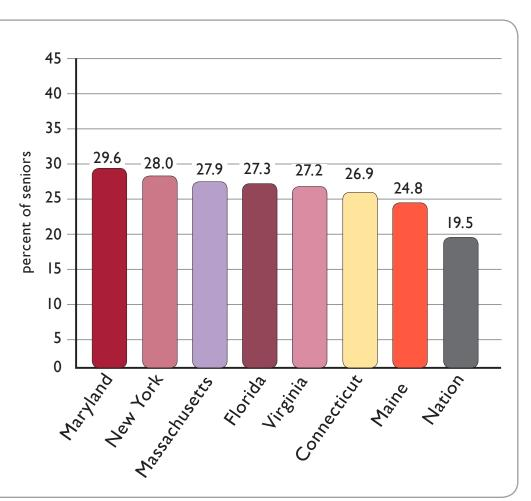




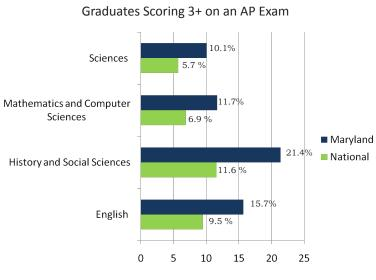
### **ACHIEVEMENT:**

Maryland is #1 in the percentage of graduating seniors who scored a 3 or higher (out of a scale of 5) on an AP exam.

A score of 3 or higher is considered "college mastery level" on the AP exams, and many higher education institutions award college credit for high school students scoring in that range.

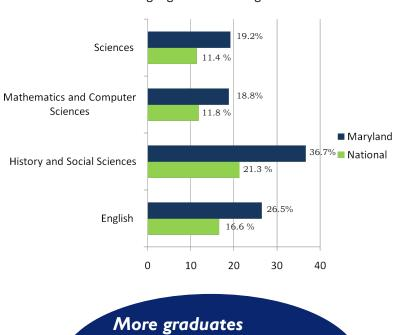


#### **Class of 2012: Core Subject Areas** More Maryland students took and passed AP exams with a 3 or higher than the National average



History and social sciences had the greatest number of

graduates scoring a 3 or higher.

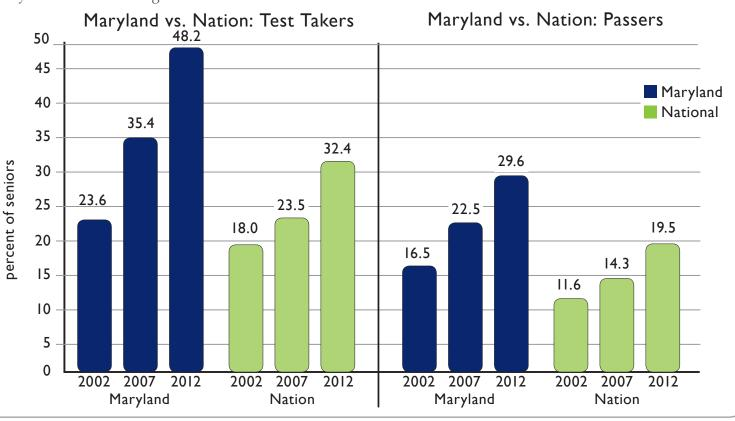


are succeeding on AP Exams

today than took them in 2002.

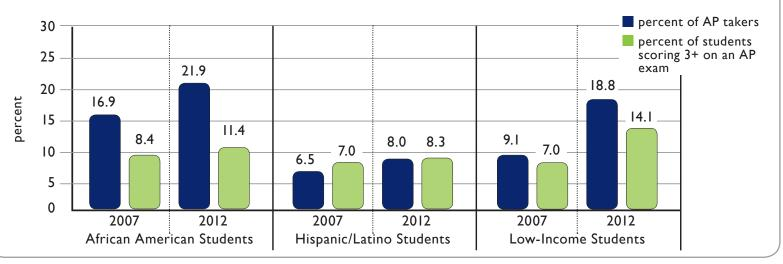
### **GROWTH:** Maryland is a leader in increasing AP Test Takers & Passers

- exam. The national average is 32.4%.
- 13.1 points over the past decade, the largest rate of improvement in the nation.
- systems have 30% or greater.



### **EQUITY:** Maryland is making gains in closing the achievement gap among minorities.

- higher on an AP exam with 11.4 percent of the population receiving a grade of 3 or higher.
- 3 or higher on an AP exam were Hispanic.



Graduates leaving high school having taken an AP Exam

• Maryland is one of the first states in the nation to have 48.2% of its graduating seniors take at least one AP

• In 2002, Maryland had just 16.5% of its seniors scoring in the college mastery rank. That number has risen

• All 24 Maryland school systems have at least a 20% participation rate among high school seniors, and 16

• Maryland has the fourth highest percentage among states of African American students scoring a 3 or

• Maryland has closed the equity and excellence gap in AP achievement for the Hispanic/Latino population. While Hispanics were 7.1 percent of the Maryland population last year, 7.7 percent of the seniors who scored